





NEW ROOMY CAB AND ENHANCED INTERIOR

More leg room, a larger entrance, and improved ergonomics make the KX037-4's cab even more comfortable.

Wider Entrance

A 40% wider* entrance compared to previous model and more foot space make entering and exiting the cab faster and easier, so you can quickly get out to check conditions or make an adjustment, and then just as quickly, get back in.



*Compared to previous model KX101-3 **a** 4

Air Conditioning (Option)

A powerful cooling/heating system and six vents provide optimum comfort on the coldest winter and hottest summer days.



Front Digital Panel

Following the excellence of Kubota's Intelligent Control System, the new digital panel puts convenience at the operator's fingertips. Featuring easier button operation, the user-friendly digital panel is positioned to the front right corner of the operator. This operator-facing wider display greatly improves visibility. With easier access, simpler settings, easy-to-read indicators and alerts, you'll always be aware of the excavator's functioning status.



A. Deluxe Suspension Seat

Kubota's high back suspension seat has been designed for maximum operator comfort and to minimize fatigue during extended machine operation. The deluxe reclining seat offers weight compensation, firm adjustable wrist support and retractable seat belt.

B. 2-speed Travel Switch

Located on the dozer lever, the travel switch works with Auto Shift to ensure easy operation.

C. Cup Holder

01

Kupota

A

E

60

- 6

D

В

C

- **D.** Wrist Rest
- E. Radio Location with Bracket

SUPERIOR PERFORMANCE

The power, stability, and versatility you need for a wide range of excavation tasks.

Kubota Original Direct Injection Engine

Kubota's dependable 24.2 PS / 17.8 kW engine provides plenty of power for digging and lifting, yet minimises noise, vibration, and fuel consumption.



Proportional Controlled AUX Circuit with 12% Greater* Flow

Now you can conveniently program up to five different oil flow rates for specific attachments using the digital control panel. No tools or manual adjustments are required. Also, with a maximum AUX1 circuit oil flow up to 61.6 l/min.**, you can operate a larger variety of auxiliary attachments.

* Compared to previous model

** AUX2 as option (20.9 l/min.)



Generous Approach Angle

The dozer blade's 32-degree approach angle lets you confidently navigate up ramps and over obstacles.



Third-line Hydraulic Return

When operating one-way hydraulic attachments, the oil returns directly to the tank, not through the control valves. This decreases the possibility of oil contamination, reduces back pressure, and increases flow efficiency.

Large-capacity Variable Displacement Pumps

The KX037-4 performance-matched boom, arm and bucket movements are the best in the industry, thanks to large-capacity variable displacement pumps. It provides the precise control and superior digging force you need to operate smoothly and efficiently.

Auto Shift

The auto shift system automatically shifts between high and low while travelling, depending on traction effort and terrain. This results in smoother operations when dozing and turning.

Auto Idling System

When the KX037-4's control levers are in neutral for more than 4 seconds, the engine automatically idles. Move any control lever, and the engine speed immediately increases. Auto idling not only reduces operating costs and fuel consumption, it also reduces noise levels and exhaust emissions.

EASY MAINTENANCE, Superior Safety

The access door and hood open wide for maintenance and inspection. A full range of safety features are also included.



ROPS/OPG (Top Guard, Level I) Canopy and Cabin

You'll work confidently and with peace of mind knowing you're protected against accidental rollovers and falling objects by the ROPS/OPG canopy and cabin.

Tie Down Points on the Top Frame

Four tie-down points on the top frame let you securely tie the KX037-4 to a trailer for safer and easier transportation.

Safety Devices

To enhance safety during operation, the boom, arm, and dozer can be equipped with optional safety valves to prevent front attachments from dropping unexpectedly. An optional Overload Buzzer warns of possible instability when handling heavy materials.

Fuel Tank Buzzer

The KX037-4 is also equipped with a fuel tank buzzer that indicates how much fuel is in the tank during refilling, thereby

helping to prevent costly fuel waste and potentially dangerous spillage situations.



- A. Dual element air cleaner
- **B.** Water separater
- **C.** Fuel filter
- D. Starter motor



Two-piece Hose Design

The dozer blade's two-piece hose design reduces hose replacements by 60% compared to one-piece hoses.

Front Window Guard Mounting Points

Window guards can be mounted on the front window to help protect against flying debris.





Tool Storage Space



Kubota Original Anti-theft System

Your KX037-4 is protected by Kubota's industryleading Anti-theft System.



Standard Equipment

Engine/Fuel system

- KUBOTA original engine
- Double-element air cleaner
- · Fuel level indication buzzer
- · Battery isolator
- · Water separator with drain cock
- Auto idle

Undercarriage

- Short pitched rubber crawler (300mm)
- 2-speed travel
- · Auto shift
- 4 × double flange track rollers on each track
- 1 × upper track roller

Hydraulic system

- 2 × variable displacement pumps and 1 × gear pump
- Pressure accumulator
- Hydraulic pressure checking ports
- Straight travel circuit
- Auxiliary hydraulic circuit piping to the arm's end Adjustable maximum oil flow on auxiliary hydraulic
- circuit (AUX1)
- · Auxiliary switch (AUX1) on right control lever (proportional)
- Third line hydraulic return

Safety system

- · Engine start safety system on the left console
- Hydraulic lock system
- · Swivel negative brake
- Travel negative brake
- · Kubota original anti-theft system

Working equipment

- 1525 mm arm
- 1 working light on the boom

Cabin

- ROPS (Roll-over Protective Structure, ISO3471)
- OPG (Operator Protective Guard, Top Guard level I,
- ISO 10262)
- · Cabin heater for defrosting and demisting Weight-adjustable full suspension seat (fabric seat)
- · Retractable seatbelt
- 2 working lights on the cabin
- · Radio installation kit prepared on the cabin (antenna, 2 speakers, bracket for radio)
- Hydraulic pilot control levers with wrist rests
- Front LCD panel with diagnosis function
- · Front window power-assisted with gas damper
- · Front guard mounting points
- · Switch and harness for beacon light
- 12V power source
- · Emergency exit hammer

Canopy

- ROPS (Roll-over Protective Structure, ISO3471)
- OPG (Operator Protective Guard, Top Guard level I,
- ISO 10262)
- Weight-adjustable full suspension seat (PVC seat) Retractable seatbelt
- · Hydraulic pilot control levers with wrist rests
- Front LCD panel with diagnosis function
- · Front guard mounting points
- Switch for beacon light
- 12V power source

Others

- Tool storage space
- Tie down points on the top frame

Optional Equipment

Undercarriage

• 300 mm steel track (+90kg)

Safety system

· Safety valve for boom, arm and dozer

Working equipment

- AUX2 (Proportional control)
- · Adjustable maximum oil flow on auxiliary circuit (AUX2)

Cabin

Air conditioner

Cabin/Canopy

- 2 working lights on the canopy
- · Front guard (OPG, Front Guard level level I, ISO 10262)

Others

- Bio oil
- · Special paint
- Beacon light

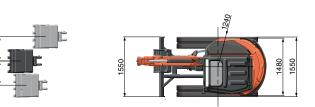


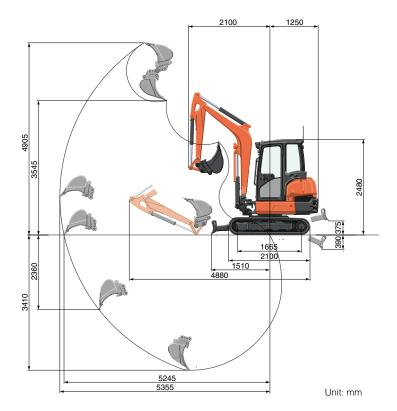
performance, durability and safety

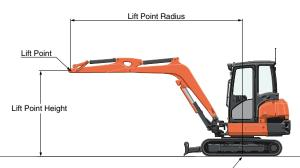
Model					*With rubber shoe ty KX037-4	
	woight*1	6				
		abin / Canopy kg				
		abin / Canopy kg				
	Mode			D1703-M-DI-E4		
Engine	Туре			4-cycle liquid cooled diesel		
	Outp	ut ISOS	249 NET	PS/rpm		
				kW/rpm	17.8 / 2200	
	Num	per of c	ylinders	3		
	Bore × Stroke mm				87 × 92.4	
	Displ	aceme	nt	сс	1647	
	Over	all widt	h	1550		
	Over	all heig	ht (Cabin / C	2470 / 2480		
	Over	all leng	jth	4900		
	Grou	nd clea	arance	285		
Dimensio			width × hei	1550 × 340		
			e width	300		
	Minim		lo boom swi			
	front s	wivel				
	radius		ng angle (left / right) deg			
			g angle (leit			
	P1, F				Variable displacement pump	
		F	Flow rate ℓ/min			
		F	lydraulic press	sure MPa (kgf/cm ²)	24.5 (250)	
	P3	_			Gear pump	
		F	Flow rate ℓ /min		20.9	
		F	Hydraulic pressure MPa (kgf/cm ²)		19.6 (200)	
Hydraulio	Auxiliar		Max. flow rate ℓ /min		61.6	
System	(AUX	1) N	Max. hydraulic pressure MPa (kgf/cm ²)		20.6 (210)	
	Auxili	ary M	Max. flow rate ℓ /min		20.9	
	(AUX	2)	Max. hydraulic pressure MPa (kgf/cm ²)		19.6 (200)	
	Max.	diggin	g Arm	kN (kgf)	17.1 (1745)	
	force		Bucket	kN (kgf)	30.0 (3060)	
	Hydr	aulic re	servoir (tar	44.6 / 61		
Max. trav	velling spe	ed (lov	, ,			
		-		kPa (kgf/cm ²)	34.3 (0.35) / 32.8 (0.33)	
Swivellin		.aic (04	s, ouriopy)	rpm		
	capacity			۱ріп ر	45.1	
		LpA	dB (A)			
Noise lev	vel	LwA (2000/14/E		()		
	Hand arm		Digging	m/s² RMS		
	(ISO 5349-2:2001)		Levelling Driving	m/s ² RMS		
				m/s ² RMS		
Vibration*3	Whole body (ISO 2631-1:1997)		Idling Digging	m/s ² RMS m/s ² RMS		
			Levelling	m/s ² RMS		
			Driving	m/s ² RMS		
				m/s ² RMS	<0.5	

SPECIFICATIONS

WORKING RANGE







Axis of Rotation

* Working ranges are with Kubota original bucket, without quick coupler. * Specifications are subject to change without notice for purpose of improvement.

Air conditioner gas contains fluorinated greenhouse gases						
Model	Industrial designation	Quantity (kg)	CO ₂ equivalent (ton)	GWF		
KX037-4	HFC-134a	0.8	1.15	1430		

★ All images shown are for brochure purposes only.

Lifting point radius (3m)

6.5 (663)

7.8 (796)

9.1 (932)

8.8 (901)

Over-side

6.5 (663)

7.8 (796)

7.6 (775)

7.3 (742)

When operating the excavator, wear clothing and equipment in accordance to local legal and safety regulations.

Lifting point radius (4.5m)

Blade Up

6.2 (634)

5.1 (525)

5.1 (520)

6 (613)

Over-front

Blade Down

7.1 (730)

6.1 (626)

6.4 (652)

8.1 (825)

KUBOTA EUROPE S.A.S.

depending on the operating status.

6.5 (663)

7.8 (796)

9.1 (932)

11 (1125)

Rubber shoe, cabin type

Lift Point

Height

2.0m

1.5m 1.0m

0m

LIFTING CAPACITY

Over-front

Blade Down Blade Up

19 rue Jules Vercruysse Zone Industrielle - CS 50088 95101 Argenteuil Cedex France Téléphone : (33) 01 34 26 34 34 Télécopieur : (33) 01 34 26 34 99 KUBOTA (U.K.) LTD

Dormer Road,Thame, Oxfordshire, OX9 3UN, U.K. Phone : 01844-268140 F a x : 01844-216685

KUBOTA Baumaschinen GmbH

Steinhauser Straße 100 D-66482 Zweibrücken Germany Telefon : (49) 0 63 32 - 487 - 312 F a x : (49) 0 63 32 - 487 - 101



kN (kg)

Over-side

5.3 (536) 4.3 (444)

4.3 (439)

5.1 (516)